

Smoothies and Juices Liquid nutrition for *health* and *vitality*





Disclaimer: All information within this book and website listed, is of our opinion only and should not be used as a substitute for the advice provided by medical practitioners. You should not use the information contained herein for the diagnoses or treatment or cure of a health problem or disease of any type. Anything we recommend, without supervision of a medical doctor, you do so at your own risk. The reader/viewer assumes all risks from the use, non- use, or misuse of this information. This information is for educational purposes only and we are not recommending any medical advice or treatment what so ever no matter which country you reside in. Every care has been taken to provide accurate details and information in this book and website listed, however minor discrepancies may appear, E & O.E. All products or information should be tested before use. Any slight on people, organisations, companies, products or treatments are unintentional. Any health benefit statements and examples in this book or on the website listed are not intended to represent or guarantee that everyone will achieve the same results.

Copyright © 2013 Global Renegade Holdings. All rights reserved.

Copyright: All rights reserved. International Copyright laws apply to this work. Reproduction or utilization of this work or any portion thereof in any form including translation into foreign languages or by any electronic, mechanical, or other means, now known or hereafter invented, including xerography, photocopying, and recording, and in any information storage and retrieval system, is forbidden without written permission of the author and publisher. Re-distribution, resale, auction, or give away copies of this eBook in any format is strictly forbidden under international copyright laws.

Unique tracking codes have been embedded into this eBook, which are designed to detect illegal distribution and all download links.

Green Power Smoothie

Ingredients

- 2 apples, cored
- 2 bananas, peeled
- 1 2 cups water depending on how watery you like it
- 1/2 romaine (cos) lettuce or a whole or half bunch of large spinach

Method

Chop apples and bananas and place in the blender. Add the water and blend ingredients together for 30 seconds.

Add the romaine (cos) lettuce or spinach and blend until smooth.

You can add a few mint leaves for an unusual twist if you like or even raw honey if you choose.



Berry Boost Smoothie

Ingredients

- 2 apples, cored
- 1 cup raspberries
- 1 cup blueberries
- 2 cups of water
- 3 big handfuls of baby spinach

Method

Chop apples and blend together with the raspberries, blueberries and water for 30 seconds.



Add the baby spinach and blend until smooth.

Redlicious Smoothie

Ingredients

1 ½ cups watermelon
1 cup strawberries
½ cup water
1 tablespoon raw honey
Pinch or two of cinnamon

Method


Place the watermelon, strawberries and water in your blender.

Blend until smooth.

Add the honey and blend until smooth. Keep in mind that raw honey is generally quite solid, so make sure you blend it well.

Add the cinnamon and blend until combined.

Enjoy!




"Have an Avo"- Avocado Smoothie

Ingredients

- 1 avocado, pitted and flesh cut out
- 1 ripe banana, peeled
- 1 cup water
- 1 tablespoon extra virgin olive oil
- 1 tablespoon raw honey
- A few ice cubes

Method

Add all the ingredients into a blender. Blend until you get a smooth consistency.



Fight the Cold Juice


Ingredients

2 oranges 1 lemon 1 inch piece of ginger

Method

Cut the skin off the oranges and lemon. Peel the skin off the ginger. Add the oranges, lemon and ginger to your juicer.

Here's to keeping the colds away!



Grape and Apple Juice with Citrus Splash

1 ½ cups of green grapes 1 apple, cored and chopped ½ lime ¼ lemon

Add all the ingredients to your juicer and juice them up.

Pour the juice in a glass and add a wedge of apple for decoration if you like.



Mixed Fruit and Veggie Juice

- 2 oranges, peeled
- 1 apple, cored
- 2 carrots
- 2 cups watermelon
- 1 large celery stalk

Chop all the fruits and vegetables so that they will fit into your juicer. Add all the ingredients to a juicer and process.

Pour into a glass and enjoy a juice packed full of nutrients!

